



Miguel Covarrubias (1904-1957), *Tehuana Woman*, c. 1940-1950. Gouache on paper, 20 x 14 (original) in. Gilcrease Museum, 02.1475

Gilcrease in Your Neighborhood - Family Activity Guide - Keystone Ancient Forest

Imagine & Connect



If you could step inside this painting by artist Miguel Covarrubias, what would you hear? See? Feel? Smell?

Now find a quiet spot under the trees and connect with your senses. Close your eyes for a moment. What do you smell? Feel? Hear? Open your eyes. What do you see all around you at Keystone Ancient Forest?

LOOK FOR COLORS

Miguel loved the bright colors he saw in Tehuantepec, Mexico, especially at festivals like the one shown in the painting. What colors do you see in his *Tehuana Woman* painting?

Write or color them in the bubbles below.



Now play "I Spy" with your family or group, and find those same colors on plants and wildlife around you on the Keystone trails!

COUNT & DANCE

Look at the people dancing in the background of the Tehuana Woman painting.

How many dancers can you find?

Find an open space for your group to make up your own dance and movements. Hop like a frog, flap your wings like a butterfly, and sway like a tree! What other moves can you come up with inspired by the plants, animals and natural features at Keystone Ancient Forest?




Things I noticed from the painting:	Questions I have:	Description of something interesting I found:	Weather and season:	Date and time:	 FIELD NOTES Did you know that a famous author from the I800s wrote about the place we now call the Keystone Ancient Forest? Washington Irving came through this area almost 200 years ago and recorded observations about the people he met and the places he saw. What observations can you make about the Tehuana Woman painting? What have you discovered along the Keystone trails? Capture what you've found in the journal entry below.
					Sketches of things to remember:

Gilcrease in Your Neighborhood - Family Activity Guide - Keystone Ancient Forest

SEEX 21 CROSS TIMBERS

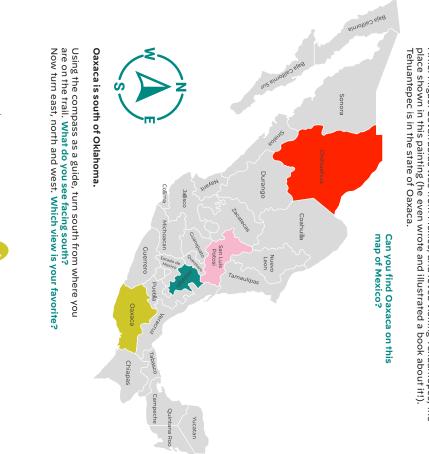
combination of forest, woodland and prairie areas. part of a unique area called Cross Timbers. Cross Timbers are made up of a Keystone Ancient Forest are hundreds of years old? They are an important outside, under tall trees. Did you know that some of the trees in the The community celebration in the Tehuana Woman painting takes place

As you walk the trails at Keystone Ancient Forest, look for elements of the Cross Timbers. Try to identify three in a row, or fill up your bingo card.







Artist Miguel Covarrubias was from Mexico, and loved visiting Tehuantepec, the place shown in this painting (he even wrote and illustrated a book about it!). Tehuantepec is in the state of Oaxaca.









Gilcrease in Your Neighborhood - Family Activity Guide - Keystone Ancient Forest

DRAW YOUR OWN CELEBRATION

The girl in the painting is dressed up for a party. What do you notice about her clothing, jewelry and hairstyle?

·J

Fun Fact: Did you know that birds such as Mourning Doves fly back and forth (migrate)

Think of a community or family celebration that is important to you. Imagine that you could hold this celebration at the Keystone Ancient Forest. What area of the forest would you use? What would you wear for this special day? Draw yourself and loved ones at a celebration on the back of this page.

My celebration	Name
	Age

Place

SHOW YOUR ART

Do you want to show your art to others? Bring your family celebration drawing to:

Curations (Gilcrease store) 101 E Archer St. Tulsa, OK 74103 Store hours: Wednesday-Saturday, 12 to 5 p.m.

We'll exhibit your drawing and host a special party for artists and your families! Plus, you'll receive a coupon for a store discount.

PICK UP YOUR PRIZE!

Thanks for participating in Gilcrease in Your Neighborhood and visiting the Keystone Ancient Forest! Head to the visitor center to pick up your prize.

ω

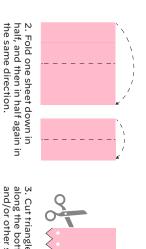






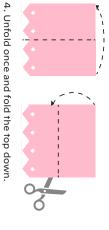
TRY THIS AT HOME!

banners called papel picado. Make your own papel picado! The trees in the Tehuana Woman painting are decorated with punched paper



3. Cut triangles along the bottom and/or other shapes along the edges.

1. Cut tissue paper into square sheets.





Cut out more simple shapes along all of the edges. Be sure to leave some uncut areas so your design doesn't come apart.



6. Fold the top side of the or glue closed. tissue paper over yarn and tape





papel picado and string together to create a banner for decoration in your home or community!



Check out this book list inspired by Miguel Covarrubias' painting, *Tehuana Woman*. Titles are available for check out at Tulsa City-County Library branches.

Vámonos a Oaxaca by Patty Rodriguez

ABeCedarios: Mexican Folk Art ABCs

(in English and Spanish) by Cynthia Weill and K.B. Basseches, illustrated by Moisés and Armando Jiménez

> Colors!/Colores! by Jorge Luján

Where Do the Birds Go?: A Migration Mystery by Rebecca Olien

Celebrations: Holidays of the United States of America and Mexico/ Celebraciones: Días Feriados De Los Estados Unidos y Mexico by Nancy Tabor Making Magic Windows: Creating Papel Picado/Cut-Paper Art With Carmen Lomas Garza by Carmen Lomas Garza

Costume Around the World: Mexico by Jane Bingham

> *Biodiversity of Woodlands* by Greg Pyers

> > A Walk in the Forest by Maria Dek

A Tallgrass Prairie Alphabet by Claudia McGehee

Who Needs a Prairie? A Grassland Ecosystem by Karen Patkau



IN YOUR NEIGHBORHOOD

Gilcrease in Your Neighborhood is made possible throughout the Tulsa community with support provided by

Arts Alliance Tulsa Dan E. and Neva L. Brannin Charitable Foundation Frank and Carol Mulhern William S. Smith Charitable Trust Charles and Marion Weber Foundation Kathleen P. Westby Foundation Windgate Charitable Foundation Endowment



Learn more about Gilcrease in Your Neighborhood, this artwork, and see a <u>full list of sponsors</u>.

